### DIY 2300

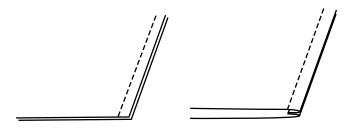
# TUBESCARF

### f Ø 🤊 🛅

### MATERIALS

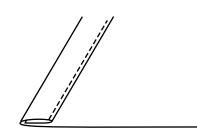
• A piece of fabric 55 x 170 cm



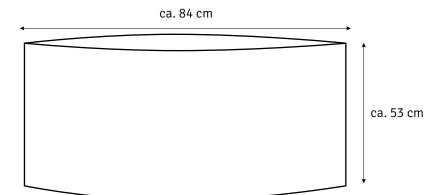


**1.** Cut a piece of fabric 55 x 170 cm.

Sew together as a tube wrong side against wrong side with a 0.4 cm hem, turn the wrong side out, and sew again with a 0.5 cm hem, so the edge that unravels don't show.



**2.** Hemstitch the scarf 2 x 0.5 cm onto the wrong side of work, a bias band can be sewn on top of the hemstitch.



## Selfmade<sup>®</sup>