DIY2403 Project bag #amandaprojectbag

Seam allowance is included on all patterns: All other seams 1 cm

You need to cut the following parts

Fabric:

Part 1 Side x1
Part 2 Bottom x1
Part 3 Strap x2
Part 4 Inner pocket x1
Part 5 Cord strap x1

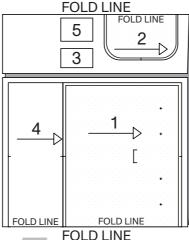
Lining:

Part 1 Side x1 Part 2 Bottom x1

Bag interlining Decovil item no. 9581:

Part 1 Side x1 Part 2 Bottom x1 Fabric:

10 CM



You need the following fabric and accessories

UK Size	Onesize
EU Size	Onesize
Fabric: w/135 cm	60 cm
Lining: w/90 cm	45 cm
Interlining: w/90 cm	65 cm

Accessories:

8 pcs eyelet 14 mm item no. 44911

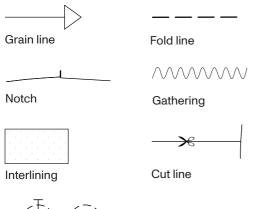
2 pcs snap hook item no. 45111 or 45645

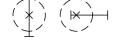
2 pcs D-ring item no. 45519

1 pc buckle item no. 45523

Webbing ribbon or parachute cord for handle

Symbols you may find on your patterns





Placement of button and buttonhole

10 CM

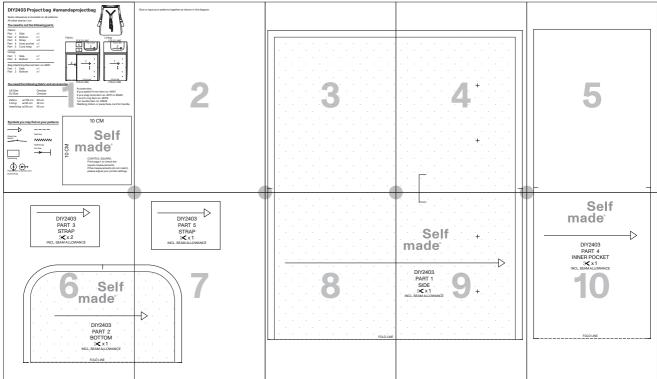
Self made[®]

CONTROL SQUARE:


Print page 1, to check the square measurements:


If the measurements do not match, please adjust your printer settings

Glue or tape your patterns together as shown in the diagram

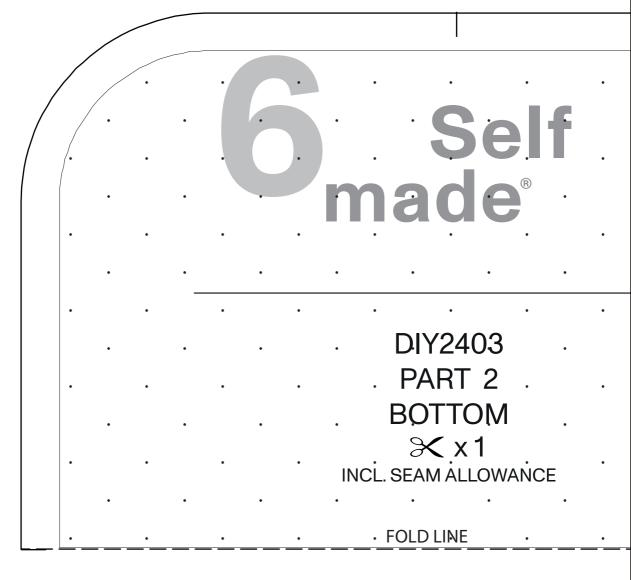


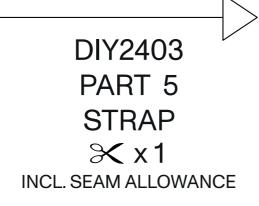


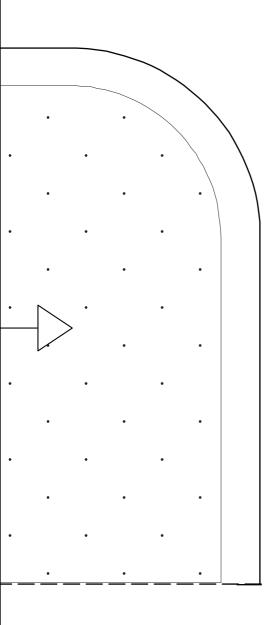














Self made[®]

DIY2403

PART 1

SIDE

X x 1

INCL. SEAM ALLOWANCE



Self made[®]

DIY2403
PART 4
INNER POCKET

X 1
INCL. SEAM ALLOWANCE

FOLD LINE