Personalize the advent calendar

DIY: Advent numbers

Materials

- Template
- Felt 0.9 mm
- Marker pen
- Embroidery hoop
- Fusible batting with glue (no. 9500)
- Beads
- Embroidery needle with point
- Embroidery yarn

Pssst ... Sew unique advent numbers in felt or woven fabric, decorate them with beads, sequins and embroidery. Tie them on packages, the Christmas tree or the advent calendar.











Selfmade[®]

DIY4035

























Selfmade[®]

DIY8043





Selfmade[®]